
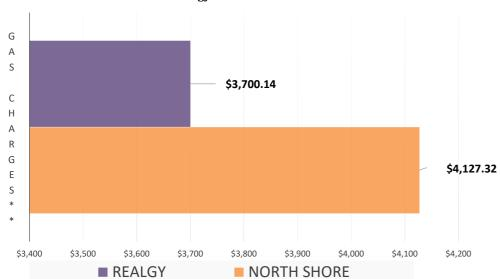
Realgy Energy Services

North Shore Area - Illinois - Managed Commercial March 2024





^{**}Charges are based on an estimated Annual Usage Profile. Actual conparison will vary

NORTH SHORE Choices For You Program

Choices For You is a free program available to natural gas customers served by NORTH SHORE Gas that allows YOU to choose your natural gas supplier. While NORTH SHORE would continue to service your gas meter and issue your monthly gas bill, YOU CAN CHOOSE who manages your gas supply costs. Typically, gas supply comprises about 75 to 80% of your annual gas bill, while transportation and service charges make up the balance. Take advantage of the competitive natural gas marketplace to potentially save money on your gas bill today!

Benefits of Natural Gas service with Realgy

- Competitive Wholesale Pricing
- Seasonal Gas Storage
- Fixed Pricing Options
- Online access to Monthly Reports
- Personal Customer Service



REALGY ENERGY SERVICES
675 OAKWOOD AVENUE, WEST HARTFORD, CT 06110
(PHONE) 860.233.2270 (FAX) 877.810.0675

www.realgyenergyservices.com



Issued: March 2024

Rate	GAS COST	Typical Gas Charges- Last 12 Months					
	Mar 2024 (\$/therm)	1,590 therms/Yr	25,000 therms/Yr Managed Commercial				
NORTH SHORE General Service	\$0.388	\$4,127.32	\$12,381.95				
REALGY Index +	\$0.225	\$3,700.14	\$11,100.41				

Typical Comparison- Last 12 Months

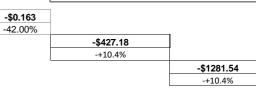
Comparison/therm

% Comparison with NORTH SHORE

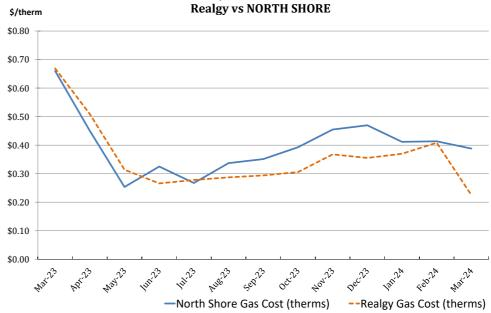
Last 12 Months-1,590 therms/Yr %Comparison with NORTH SHORE

Last 12 Months-25,000therms/Yr

% Comparison with NORTH SHORE



Monthly Gas Cost (\$/therm) Realovys NORTH SHORE



^{*}See reverse page for a comparison of historical rates

Natural Gas Invoice Comparison REALGY vs NORTH SHORE

Managed Commercial

Realgy Gas Cost (Herms) Realgy Gas Cost (Herms) Realgy Gas Lives Realgy Cas Lives						* /	North Shore Gas Cost	North Stare Sorage Gas (therm.)	North Share Gas Ibroice		Manthy Comparison	Amnal Comparison	
				Real	gy		North Shore				Comparison		
Rate:			Managed Commercial				General Service (\$/therm)				based on 25,000 therm annual usage (actual comparison will vary)		
Mar-24	2,250		\$0.225	-1,000	\$281.25		\$0.388	0	\$872.78		-\$591.53	on will vary)	
Feb-24	3,438		\$0.408	-1,000	\$995.23		\$0.388	0	\$1,421.41		-\$426.17		
Jan-24	4,062		\$0.370	-1,000	\$1,132.51		\$0.414	0	\$1,672.53		-\$540.02		
Dec-23	3,750		\$0.355	-1,000	\$976.80		\$0.412	0	\$1,761.00		-\$784.20		
Nov-23	3,125		\$0.368	-1,000	\$781.36		\$0.475	0	\$1,420.94		-\$639.57		
Oct-23	2,000		\$0.306	714	\$829.76		\$0.393	0	\$785.20		+\$44.56		
Sep-23	1,500		\$0.294	714	\$651.00		\$0.351	0	\$526.80		+\$124.20		
Aug-23	625		\$0.287	714	\$384.38		\$0.337	0	\$210.69		+\$173.69		
Jul-23	625		\$0.278	714	\$372.32		\$0.267	0	\$167.06		+\$205.26	-\$72.67	
Jun-23	625		\$0.266	714	\$356.25		\$0.325	0	\$203.13		+\$153.13	Ψ72.07	
May-23	1,000		\$0.314	714	\$538.29		\$0.253	0	\$253.40		+\$284.89		
Apr-23	2,000		\$0.509	714	\$1,381.57		\$0.450	0	\$900.20		+\$481.37		
Mar-23	2,250		\$0.669	-1,000	\$836.25		\$0.660	0	\$1,485.23		-\$648.97		
Feb-23	3,438		\$0.765	-1,000	\$1,864.69		\$0.458	0	\$1,574.38		+\$290.31		
Jan-23	4,062		\$0.560	-1,000	\$1,715.00		\$0.725	0	\$2,944.50		-\$1229.50		
Dec-22	3,750		\$0.633	-1,000	\$1,740.75		\$0.862	0	\$3,231.75		-\$1491.00		
Nov-22	3,125		\$0.944	-1,000	\$2,006.00		\$0.927	0	\$2,895.31		-\$889.31		
Oct-22	2,000		\$0.910	714	\$2,470.00		\$0.953	0	\$1,906.20		+\$563.80		
Sep-22	1,500		\$0.699	714	\$1,547.79		\$0.110	0	\$165.00		+\$1382.79		
Aug-22	625		\$0.667	714	\$893.31		\$0.110	0	\$68.74		+\$824.57		
Jul-22	625		\$0.633	714	\$847.77		\$0.609	0	\$380.63		+\$467.14	-\$727.55	
Jun-22	625		\$0.627	714	\$839.73		\$0.684	0	\$427.50		+\$412.23		
May-22	1,000		\$0.694	714	\$1,189.72		\$0.672	0	\$672.00		+\$517.72		
Apr-22	2,000		\$0.635	714	\$1,723.57		\$0.579	0	\$1,158.00		+\$565.57		
Mar-22	2,250		\$0.487	-1,000	\$608.75		\$0.518	0	\$1,165.50		-\$556.75		
Feb-22	3,438		\$0.454	-1,000	\$1,106.63		\$0.519	0	\$1,784.06		-\$677.44		
Jan-22	4,062		\$0.411	-1,000	\$1,258.69		\$0.473	0	\$1,921.56		-\$662.87		
Dec-21	3,750		\$0.350	-1,000	\$962.50		\$0.441	0	\$1,653.75		-\$691.25		
Nov-21	3,125		\$0.347	-1,000	\$737.38		\$0.416	0	\$1,300.00		-\$562.62		
Oct-21	2,000		\$0.321	714	\$871.29		\$0.407	0	\$814.00		+\$57.29		
Sep-21	1,500		\$0.356	714	\$788.29		\$0.383	0	\$574.50		+\$213.79		
Aug-21	625		\$0.325	714	\$435.27		\$0.393	0	\$245.63		+\$189.64		
Jul-21	625		\$0.299	714	\$400.45		\$0.375	0	\$234.38		+\$166.07	\$11.46	
Jun-21	625		\$0.305	714	\$408.48		\$0.387	0	\$241.88		+\$166.61		
May-21	1,000		\$0.354	714	\$606.86		\$0.352	0	\$351.70		+\$255.16		
Apr-21	2,000		\$0.265	714	\$719.29		\$0.313	0	\$625.00		+\$94.29		
Mar-21	2,250		\$0.297	-1,000	\$371.25		\$0.285	0	\$640.35		-\$ 269.10		
\$0.459						\$0.463				-\$262.92			
		Avg Realgy Price					Avg Utility Price				Avg Annual Comparison		
8							5 000009 1 1100				Avg Annual Comparison		



REALGY ENERGY SERVICES
675 OAKWOOD AVENUE, WEST HARTFORD, CT 06110
(PHONE) 860.233.2270 (FAX) 877.810.0675
www.realgyenergyservices.com

(last 36 months)

^{*} OFO and/ or Settlement costs related to utility supply management practices imposed by Utility not included Note: Realgy's pricing is from 1st of the month for the Rate/Service Plan shown.